

TraPCAf & Parkinson's Africa Virtual Support Group Series 2024

Session 1: About Parkinson's and Diagnosis

Session leaders: Elikem Ame-Bruce Mary Agoriwo Momodou Cham

From Newcastle. For the world.



Outline of session:

- What is Parkinson's Disease (PD)?
- Public Health Importance of PD
- What is the Pathology in PD?
- •Some Symptoms of PD
- Clinical Presentation
- Diagnosing PD
- Human Resource Capacity To Diagnose and Manage PD
- •After Diagnosis





What is Parkinson's Disease (PD)?

- PD is a degenerative brain condition
- Often affects people above the age of 60 but younger people can be affected.
- It mainly affects motor function such as movement, mental health, pain and other health issues.





Public Health Importance of PD

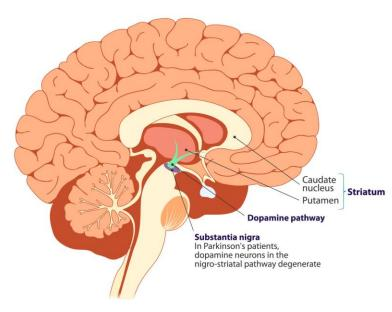
- The prevalence of PD has doubled over the past 25 years.
- Globally, 8.5m people estimated to have PD (2019)
- PD resulted in 5.8 million disability adjusted life years (DALYs) in 2019 (<u>WHO</u>), representing an 81% increase since the year 2000.
- Over 100% increase in deaths attributed to PD since the year 2000.
- Quality of life of people with PD can be improved significantly with diagnosis and multi-disciplinary team care.





What is the Pathology in PD?

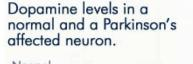
Substantia nigra pars compacta

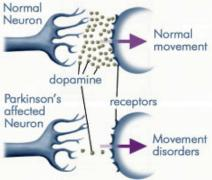


ParkinsonsDisease.net / How Does Parkinson's Disease Develop?

Loss of pigmented
dopaminergic neurons of the
substantia nigra pars
compacta.

Approximately 60-80% of dopaminergic neurons are lost before the motor signs of Parkinson disease emerge.





Source: anti-agingfirewalls.com.





Some Symptoms of PD

MOTOR SYMPTOMS

 Resting tremor in an upper extremity.

- Progressive slowness of movement
- Muscle rigidity
- Gait difficulty

NON-MOTOR SYMPTOMS

• Excessive saliva

Forgetfulness

• Urinary urgency

• Hyposmia

Constipation





Clinical Presentation

•Tremor

•A subtle decrease in dexterity/hand coordination.

•Decreased arm swing on the first-involved side

•Soft voice

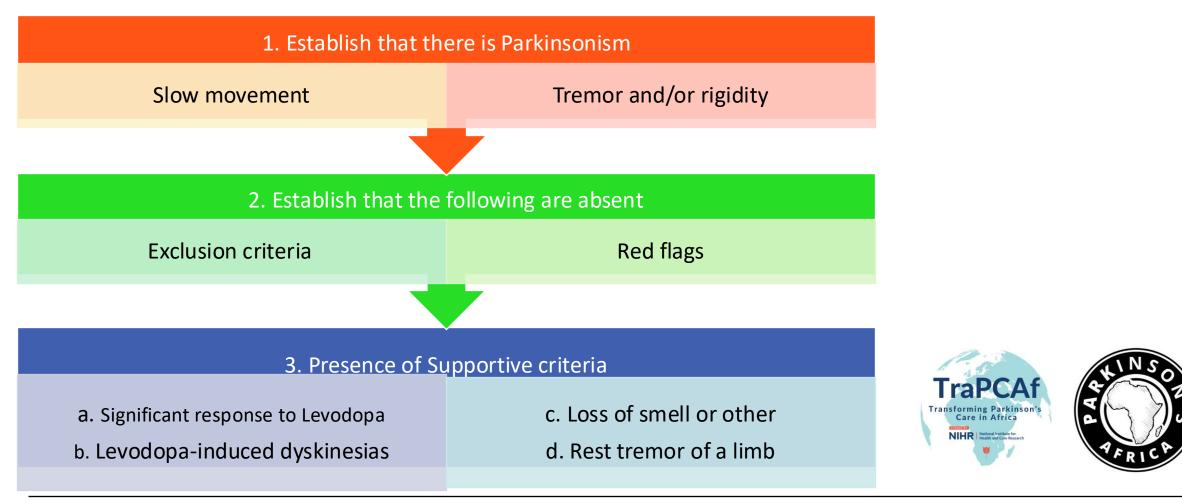
- Decreased facial expression
- •Sleep disturbances
- •Decreased sense of smell
- constipation, sweating abnormalities, sexual
- dysfunction, and seborrheic dermatitis
- •A general feeling of weakness, malaise, or lassitude
- •Depression or anhedonia
- •Slowness in thinking







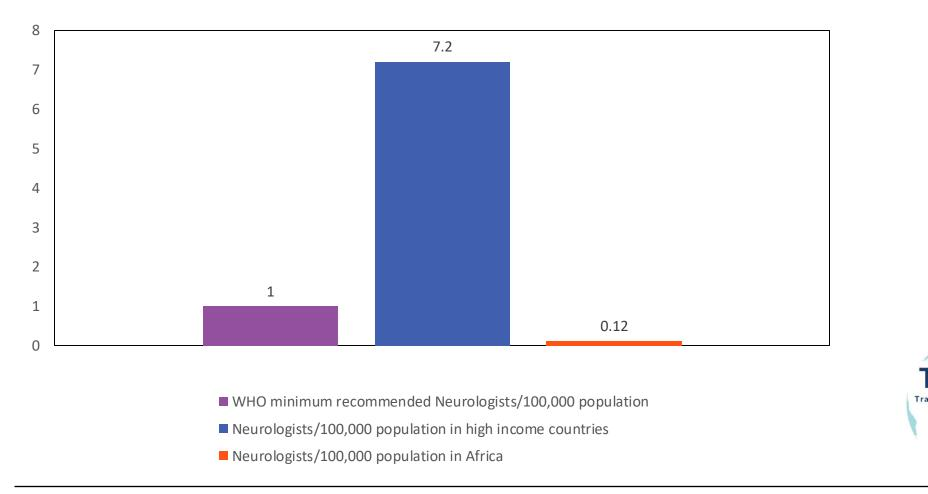
Diagnosing PD: Movement Disorders Society (MDS) Clinical Diagnostic Criteria for PD



Reference: Postuma RB, Berg D, Stem M, Poewe W, Olanow CW, Oertel W, Obeso J, Marek K, Litvan J, Lang AE, Halliday G, Goetz CG, Gasser T, Dubois B, Chan P, Bloem BR, Adler CH, Deuschl G. MDS clinical diagnostic criteria for Parkinson's disease. Mov Disord. 2015 Oct;30(12):1591-601. doi: 10.1002/mds.26424. PMID: 26474316.



Human Resource Capacity To Diagnose and Manage PD











Thank you!

For more information and resources visit: <u>www.parkinsonsafrica.org</u>

Get in touch if you have a query: <u>tania@parkinsonsafrica.org</u>

Please complete the post session questionnaire!

